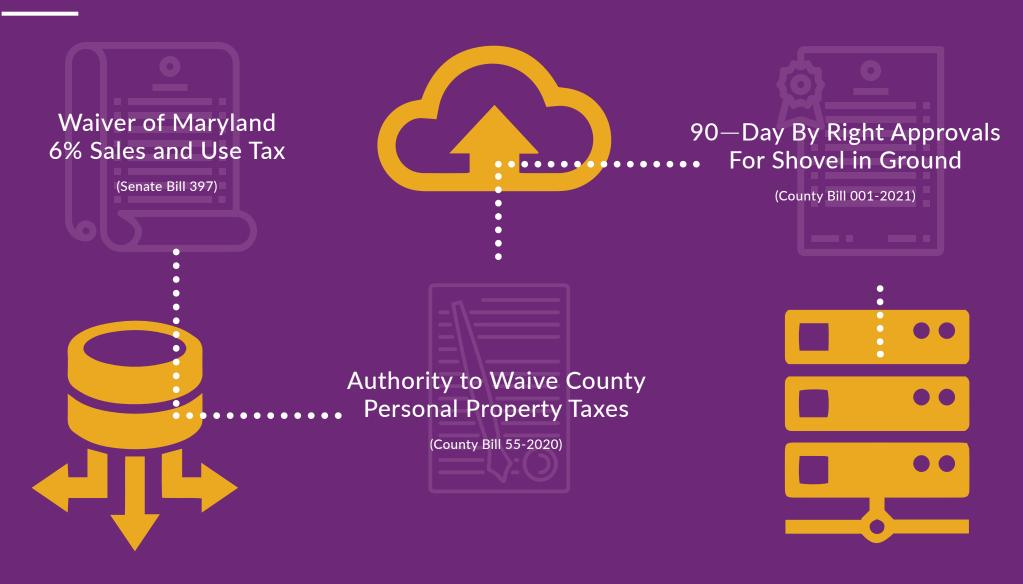


PRINCE GEORGE'S COUNTY, MARYLAND **DATA CENTER READY**



WHY PRINCE GEORGE'S COUNTY, MARYLAND? HERE ARE FIVE REASONS...





LOWER OPERATING COSTS

- Commercial real estate is 42% lower in cost than National Average
- Up to 70% lower energy rates*




^{*} https://www.electricitylocal.com/states/maryland



STABLE POWER SOURCES

- Redundant power capability
- Sites located in least vulnerable region for natural disasters or environmental risks





PROXIMITY TO END USERS AND LABOR FORCE

- Access to government and private users
- 15 Federal agencies located in the County
- Strong pipeline for Data Center Workforce

 (i.e. University of Maryland College Park)
- Led Maryland in job growth for 6 consecutive years








GOVERNMENTAL ASSISTANCE

- Waiver of Maryland 6% Sales and Use Tax
- Authority to waive County Personal Property Taxes
- 90—Day By Right Approvals Until Shovel in Ground



CONNECTIVITY

- Sites within a 2-mile radius of multiple fiber options
- Existing and scalable power capacity sites
- Access to green and alternative supply of electric power
- Carbon neutral operating platforms



TOP 5 BOXES CHECKED

COST

- Commercial real estate is 42% lower in cost than National Average
- Up to 70% lower energy rates*

STABLE POWER SOURCES

- Redundant power capability
- Sites located in least vulnerable region for natural disasters or environmental risks

PROXIMITY TO END USERS AND LABOR FORCE

- Access to government and private users
- 15 Federal agencies located in the County
- Strong pipeline for Data Center Workforce (i.e. University of Maryland College Park)
- Led Maryland in job growth for 6 consecutive years

GOVERNMENTAL ASSISTANCE

- Waiver of Maryland 6% Sales and Use Tax
- Authority to waive County Personal Property Taxes
- 90—Day By Right Approvals Until Shovel in Ground

CONNECTIVITY

- Sites within a 2-mile radius of multiple fiber options
- Existing and scalable power capacity Sites
- Access to green and alternative supply of electric power
- Carbon neutral operating platforms

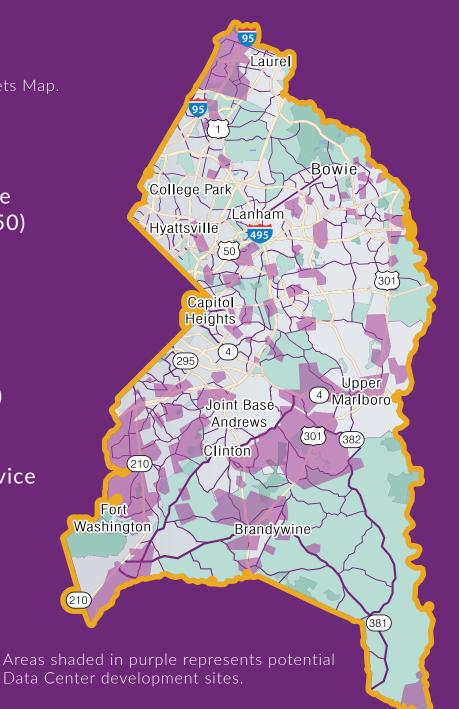
GIS DATA CENTER ASSETS MAP

Click on the map to be directed to our GIS Data Center Assets Map.

DATA CENTER ASSETS

- Major Roadway
- Existing Data Centers
- Potential Data Center Sites
- Electrical Substation
- Major POWER Transmission Lines (2017)
- FEMA Floodplain (2016)

- Site Selection by the acreage (20 / 30 / 50)
- Zoning
- Water and Sewer Coverage
- Cable (ICBN Fiber Routes)
- ICBN Buffer
- MD Broadband Service Area



AN **EXAMPLE** OF PRINCE GEORGE'S COUNTY'S INCREDIBLE ELECTRICITY RATES

Laurel, MD (Home of **AiNET's** 42,000 square foot data center)

The average (industrial) electricity rate in Laurel is 69.12% less than the national average rate of 6.67¢/kWh. Industrial rates in the U.S. range from 4.13¢/kWh to 30.82¢/kWh.

The average industrial electricity rate in Laurel is 2.06¢/kWh.

This average (industrial) electricity rate in Laurel is 74.54% less than the Maryland average rate of 8.09¢/kWh.

Industrial Electricity Consumption in Maryland

Industrial electricity consumption in Maryland averages 41,940 kWh/ month. which ranks 46th in the nation and is 62.61% less than the national average of 112,158 kWh/month.

Industrial electricity bills in MD

The average monthly industrial electricity bill in Maryland is \$3,393, which ranks 45th in the nation and is **54.66% less** than the national average of \$7,483.*



^{*} https://www.electricitylocal.com/states/maryland



